STEVEN A. NIELSEN (SBN 133864)		
(STEVE@NIELSENPATENTS.COM) 100 LARKSPUR LANDING CIRCLE, SUITE 216		
LARKSPUR, CA 94939-1743 FELEPHONE:(415) 272-8210		
·		
Attorneys for Plaintiff ALTAIR LOGIX LLC, a Texas limited lia	bility company	
	TES DISTRICT COURT STRICT OF CALIFORNIA	
SAN FRA	ANCISCO DIVISION	
ALTAIR LOGIX LLC,	PATENT	
ŕ	Case No	
Plaintiff, v.	ORIGINAL COMPLAINT FOR	
NEXCOM USA,	PATENT INFRINGEMENT AGAINST NEXCOM USA	
Defendant.	DEMAND FOR JURY TRIAL	
<u> </u>	is Original Complaint for Patent Infringement against	
Nexcom USA, and would respectfully show	w the Court as follows:	
I. <u>'</u>	THE PARTIES	
1. Plaintiff Altair Logix LLC	C ("Altair Logix" or "Plaintiff") is a Texas limited	
iability company having an address of	15922 Eldorado Pkwy, Suite 500 #1513, Frisco, TX	
75035.		
2. On information and belief,	Defendant Nexcom USA ("Defendant") has a place of	
ousiness at 2883 Bayview Drive, Fremont	`	
•		
II. <u>JURISE</u>	DICTION AND VENUE	
3. This action arises under the	he patent laws of the United States, Title 35 of the	
United States Code. This Court has subject	et matter jurisdiction of such action under 28 U.S.C. §§	
1331 and 1338(a).		
ORIGINAL COMPLAINT FOR PATENT INFRIN	- 1 - NGEMENT	

ORIGINAL COMPLAINT FOR PATENT INFRINGEMENT AGAINST NEXCOM USA AND JURY DEMAND

- 4. On information and belief, Defendant is subject to this Court's specific and general personal jurisdiction, pursuant to due process and the California Long-Arm Statute, due at least to its business in this forum, including at least a portion of the infringements alleged herein. Furthermore, Defendant is subject to this Court's specific and general personal jurisdiction because Defendant has a place of business within this District.
- 5. Without limitation, on information and belief, within this State and this District, Defendant has used the patented inventions thereby committing, and continuing to commit, acts of patent infringement alleged herein. In addition, on information and belief, Defendant has derived revenues from its infringing acts occurring within California and the Northern District of California. Further, on information and belief, Defendant is subject to the Court's general jurisdiction, including from regularly doing or soliciting business, engaging in other persistent courses of conduct, and deriving substantial revenue from goods and services provided to persons or entities in California and the Northern District of California. Further, on information and belief, Defendant is subject to the Court's personal jurisdiction at least due to its sale of products and/or services within California and the Northern District of California. Defendant has committed such purposeful acts and/or transactions in California and the Northern District of California such that it reasonably should know and expect that it could be haled into this Court as a consequence of such activity.
- 6. Venue is proper in this district under 28 U.S.C. § 1400(b). On information and belief, Defendant has a place of business within this District. On information and belief, from and within this District Defendant has committed at least a portion of the infringements at issue in this case.
- 7. For these reasons, personal jurisdiction exists and venue is proper in this Court under 28 U.S.C. § 1400(b).

# III. <u>COUNT I</u> (PATENT INFRINGEMENT OF UNITED STATES PATENT NO. 6,289,434)

- 8. Plaintiff incorporates the above paragraphs herein by reference.
- 9. On September 11, 2001, United States Patent No. 6,289,434 ("the '434 Patent") was duly and legally issued by the United States Patent and Trademark Office. The application leading to the '434 patent was filed on February 27, 1998. (Ex. A at cover).
- 10. The '434 Patent is titled "Apparatus and Method of Implementing Systems on Silicon Using Dynamic-Adaptive Run-Time Reconfigurable Circuits for Processing Multiple, Independent Data and Control Streams of Varying Rates." A true and correct copy of the '434 Patent is attached hereto as Exhibit A and incorporated herein by reference.
- 11. Plaintiff is the assignee of all right, title and interest in the '434 patent, including all rights to enforce and prosecute actions for infringement and to collect damages for all relevant times against infringers of the '434 Patent. Accordingly, Plaintiff possesses the exclusive right and standing to prosecute the present action for infringement of the '434 Patent by Defendant.
- 12. The invention in the '434 Patent relates to the field of runtime reconfigurable dynamic-adaptive digital circuits which can implement a myriad of digital processing functions related to systems control, digital signal processing, communications, image processing, speech and voice recognition or synthesis, three-dimensional graphics rendering, and video processing. (Ex. A at col. 1:32-38). The object of the invention is to provide a new method and apparatus for implementing systems on silicon or other chip material which will enable the user a means for achieving the performance of fixed-function implementations at a lower cost. (*Id.* at col. 2:64 col. 3:1).
- 13. The most common method of implementing various functions on an integrated circuit is by specifically designing the function or functions to be performed by placing on

silicon an interconnected group of digital circuits in a non-modifiable manner (hard-wired or fixed function implementation). (Id. at col. 1:42-47). These circuits are designed to provide the fastest possible operation of the circuit in the least amount of silicon area. (*Id.* at col. 1:47-49). In general, these circuits are made up of an interconnection of various amounts of random-access memory and logic circuits. (Id. at col. 1:49-51). Complex systems on silicon are broken up into separate blocks and each block is designed separately to only perform the function that it was intended to do. (Id. at col. 1:51-54). Each block has to be individually tested and validated, and then the whole system has to be tested to make sure that the constituent parts work together. (Id. at col. 1:54-56). This process is becoming increasingly complex as we move into future generations of single-chip system implementations. (Id. at col. 1:57-59). Systems implemented in this way generally tend to be the highest performing systems since each block in the system has been individually tuned to provide the expected level of performance. (*Id.* at col. 1:59-62). This method of implementation may be the smallest (cheapest in terms of silicon area) method when compared to three other distinct ways of implementing such systems. (*Id.* at col. 1:62-65). Each of the other three have their problems and generally do not tend to be the most costeffective solution. (Id. at col. 1:65-67).

- 14. The first way is implemented in software using a microprocessor and associated computing system, which can be used to functionally implement any system. (*Id.* at col. 2:1-2). However, such systems would not be able to deliver real-time performance in a cost-effective manner for the class of applications that was described above. (*Id.* at col. 2:3-5). Their use is best for modeling the subsequent hard-wired/fixed-function system before considerable design effort is put into the system design. (*Id.* at col. 2:5-8).
- 15. The second way of implementing such systems is by using an ordinary digital signal processor (DSP). (*Id.* at col. 2:9-10). This class of computing machines is useful for real-

time processing of certain speech, audio, video and image processing problems and in certain control functions. (*Id.* at col. 2:10-13). However, they are not cost-effective when it comes to performing certain real time tasks which do not have a high degree of parallelism in them or tasks that require multiple parallel threads of operation such as three-dimensional graphics. (*Id.* at col. 2:13-17).

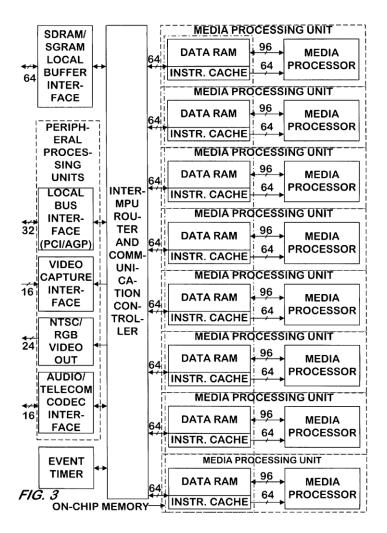
- 16. The third way of implementing such systems is by using field programmable gate arrays (FPGA). (*Id.* at col. 2:18-19). These devices are made up of a two-dimensional array of fine grained logic and storage elements which can be connected together in the field by downloading a configuration stream which essentially routes signals between these elements. (*Id.* at col. 2:19-23). This routing of the data is performed by pass-transistor logic. (*Id.* at col. 2:24-25). FPGAs are by far the most flexible of the three methods mentioned. (*Id.* at col. 2:25-26). The problem with trying to implement complex real-time systems with FPGAs is that although there is a greater flexibility for optimizing the silicon usage in such devices, the designer has to trade it off for increase in cost and decrease in performance. (*Id.* at col. 2:26-30). The performance may (in some cases) be increased considerably at a significant cost, but still would not match the performance of hard-wired fixed function devices. (*Id.* at col. 2:30-33).
- 17. These three ways do not reduce the cost or increase the performance over fixed-function systems. (*Id.* at col. 2:35-37). In terms of performance, fixed-function systems still outperform the three ways for the same cost. (*Id.* at col. 2:37-39).
- 18. The three systems can theoretically reduce cost by removing redundancy from the system. (*Id.* at col. 2:40-41). Redundancy is removed by re-using computational blocks and memory. (*Id.* at col. 2:41-42). The only problem is that these systems themselves are increasingly complex, and therefore, their computational density when compared with fixed-function devices is very high. (*Id.* at col. 2:42-45).

19. Most systems on silicon are built up of complex blocks of functions that have varying data bandwidth and computational requirements. (*Id.* at col. 2:46-48). As data and control information moves through the system, the processing bandwidth varies enormously. (*Id.* at col. 2:48-50). Regardless of the fact that the bandwidth varies, fixed-function systems have logic blocks that exhibit a "temporal redundancy" that can be exploited to drastically reduce the cost of the system. (*Id.* at col. 2:50-53). This is true, because in fixed function implementations all possible functional requirements of the necessary data processing must be implemented on the silicon regardless of the final application of the device or the nature of the data to be processed. (*Id.* at col. 2:53-57). Therefore, if a fixed function device must adaptively process data, then it must commit silicon resources to process all possible flavors of the data. (*Id.* at col. 2:58-60). Furthermore, state-variable storage in all fixed function systems are implemented using area inefficient storage elements such as latches and flip-flops. (*Id.* at col. 2:60-63).

20. The inventors therefore sought to provide a new apparatus for implementing systems on a chip that will enable the user to achieve performance of fixed-function implementation at a lower cost. (*Id.* at col. 2:64 – col. 3:1). The lower cost is achieved by removing redundancy from the system. (*Id.* at col. 3:1-2). The redundancy is removed by reusing groups of computational and storage elements in different configurations. (*Id.* at col. 3:2-4). The cost is further reduced by employing only static or dynamic ram as a means for holding the state of the system. (*Id.* at col. 3:4-6). This invention provides a way for effectively adapting the configuration of the circuit to varying input data and processing requirements. (*Id.* at col. 3:6-8). All of this reconfiguration can take place dynamically in run-time without any degradation of performance over fixed-function implementations. (*Id.* at col. 3:8-11).

- 21. The present invention is therefore an apparatus for adaptively dynamically reconfiguring groups of computations and storage elements in run-time to process multiple separate streams of data and control at varying rates. (*Id.* at col. 3:14-18). The '434 patent refers to the aggregate of the dynamically reconfigurable computational and storage elements as a "media processing unit."
- 22. The claimed apparatus has addressable memory for storing data and a plurality of instructions that can be provided through a plurality of inputs/outputs that is couple to the input/output of a plurality of media processing units. (Id. at col. 55:21-30). The media processing unit comprises a multiplier, an arithmetic unit, and arithmetic logic unit and a bit manipulation unit. (*Id.* at col. 55:31 – col. 56:20). The '434 patent provides examples to explain each of the parts of the media processing unit. (Id. at col. 16:27-61 (multiplier and adder); Id. at col. 16:62 - col. 17:1-9 (arithmetic logic unit); and *Id.* at col. 17:10 - col. 17:43 (bit manipulation unit)). Each of the parts has a data input coupled to the media processing unit input/output, an instruction input coupled to the mediate processing unit input/output, and a data output coupled to the mediate processing unit input/output. (Id. at col. 55:31 – col. 56:20). Furthermore, the arithmetic logic unit must be capable of operating concurrently with either the multiplier and arithmetic unit. (Id. at col. 56:6-12). And the bit manipulation unit must be capable of operating concurrently with the arithmetic logic unit and at least either the multiplier or the arithmetic unit. (Id. at col. 56:13-20). Each of the plurality of media processing units must be capable of performing an operating simultaneously with the performance of other operations by other media processing units. (Id. at col. 56:21-24). An operation comprises the media processing unit receiving an instruction and data from memory, processing the data responsive to the instruction to produce a result, and providing the result to the media processor input/output. (*Id.* at col. 56:26-33).

23. An exemplary block diagram of the claimed systems is shown in Figure 3 of the '434 patent:



(*Id.* at Fig. 3). Exemplary architecture and coding for the apparatus is disclosed in the '599 patent. (*E.g.*, *Id.* at col. 16:15 - col. 52:20; Figs. 9 - 106).

- 24. As further demonstrated by the prosecution history of the '434 patent, the claimed invention in the '434 patent was unconventional. Claim 1 of the '434 patent was an originally filed claim that issued without any amendment. There was no rejection in the prosecution history contending that claim 1 was anticipated by any prior art.
- 25. A key element behind the invention is one of reconfigurability and reusability. (*Id.* at col. 13:26-27). Each apparatus is therefore made up of very high-speed core elements that

on a pipelined basis can be configured to form a more complex function. (*Id.* at col. 13:27-30). This leads to a lower gate count, thereby giving a smaller die size and ultimately a lower cost. (*Id.* at col. 13:30-31). Since the apparatuses are virtually identical to each other, writing software becomes very easy. (*Id.* at col. 13:32-33). The RISC-like nature of each of the media processing units also allows for a consistent hardware platform for simple operating system and driver development. (*Id.* at col. 13:33-36). Any one of the media processing units can take on a supervisory role and act as a central controller if necessary. (*Id.* at col. 13:36-37). This can be very useful in set top applications where a controlling CPU may not be necessary, further reducing system cost. (*Id.* at col. 13:37-40). The claimed apparatus is therefore an unconventional way of implementing processors that can achieve the performance of fixed-function implementations at a lower cost. (*Id.* at col. 2:64 – col. 3:11).

26. <u>Direct Infringement.</u> Upon information and belief, Defendant has been directly infringing claims of the '434 patent in California and the Northern District of California, and elsewhere in the United States, by making, using, selling, and/or offering for sale an apparatus for processing data for media processing that satisfies each and every limitation of at least claim 1, including without limitation the NDiS B114 Digital Signage ("Accused Instrumentality"). (*E.g.*, <a href="http://web.archive.org/web/20141125074652/http://www.nexcom.com/Products/multimedia-solutions/digital-signage-player/cost-effective-player/digital-signage-player-ndis-b114; <a href="http://web.archive.org/web/20150102132348/http://www.nexcom.com/fildata/getpdf/37159e6a-153f-47ec-941f-657c33276258; https://www.nxp.com/products/processors-and-microcontrollers/arm-based-processors-and-mcus/i.mx-applications-processors/i.mx-6-processors/i.mx-6quad-processors-high-performance-3d-graphics-hd-video-arm-cortex-a9-core:i.MX6O;

http://infocenter.arm.com/help/topic/com.arm.doc.ddi0388f/DDI0388F\_cortex\_a9\_r2p2\_trm.pdf ).

27. The Accused Instrumentality comprises an addressable memory (e.g., memory system of the Accused Instrumentality) for storing the data, and a plurality of instructions, and having a plurality of input/outputs, each said input/output for providing and receiving at least one selected from the data and the instructions. As shown below, the Accused Instrumentality comprises a memory system which is coupled to multicore ARM processors through multiple internal inputs/outputs. The memory system provides instructions and stored data for processing and receives processed data.



#### NDiS B114

Digital Signage Player Powered by ARM® Cortex®-A9 Processor

- Main Feature
- On board Cortex®-A9 SoC
- Full HD video support
- · Fanless and slim design
- HDMI output

(+) enlarge

(*E.g.*, <a href="http://web.archive.org/web/20141125074652/http://www.nexcom.com/Products/multi-media-solutions/digital-signage-player/cost-effective-player/digital-signage-player-ndis-b114">http://web.archive.org/web/20141125074652/http://www.nexcom.com/Products/multi-media-solutions/digital-signage-player/cost-effective-player/digital-signage-player-ndis-b114</a>).

Powered by ARM® Cortex®-A9 RISC MPU, NDIS B114 can play rich multi- compact chassis and can be easily integrated to display devices, such a NDIS B114 is suitable as an entry level digital signage player for advertis	s LCD TV or PDP at site installation with HDMI display output, G
Specifications	
Processor • Freescale i.MX6Quad, 4 x ARM® Cortex®-A9 core 1.2GHz  Memory	<ul><li>Storage</li><li>1 x SD card socket</li><li>1 x SATA connector with power header</li></ul>
Support DDR3 1GB memory on board, up to 2GB     Multi-Media Processing     Integrated Vivante 3D GPU IP Cores. Max 1920 x 1200 on HDMI. Full HD	<ul> <li>Internal Flash: default 8G Bytes eMMC flash</li> <li>Serial Port</li> <li>1 x RS232 Tx/Rx header</li> </ul>
encode & decode engine  I/O Interface – Front	Network  1 x half mini-PCIE socket for wireless module  1 x RJ45 Gigabit LAN port
<ul> <li>1 x SD card slot support up to 32GB flash card</li> <li>3.5mm stereo headphone with Optical SPDIF combo jack</li> <li>3.5mm mono microphone jack</li> </ul>	Dimension • TBD
<ul> <li>Power switch button</li> <li>LED indicators: Power, HDD, WLAN</li> </ul>	Environment
(e.g.,	
<ul> <li>DDR</li> <li>2x32 LP-DDR2, 1x64 DDR3 / LV-DDI</li> <li>NAND</li> <li>SLC/MLC, 40-bit ECC, ONFI2.2, DDI</li> </ul>	
Connectivity	
Connectivity Display	
Display  Advanced Power Management	
Display	
<ul> <li>Display</li> <li>Advanced Power Management</li> <li>Security</li> <li>Package and Temperature</li> </ul>	sors-and-microcontrollers/arm-based-proce
<ul> <li>Display</li> <li>Advanced Power Management</li> <li>Security</li> <li>Package and Temperature</li> </ul>	sors-and-microcontrollers/arm-based-proce

ORIGINAL COMPLAINT FOR PATENT INFRINGEMENT AGAINST NEXCOM USA AND JURY DEMAND

28. The Accused Instrumentality comprises a plurality of media processing units (e.g., Quad ARM cortex A9 Core processors), each media processing unit having an input/output coupled to at least one of the addressable memory input/outputs. As shown below, the Accused Instrumentality comprises Quad ARM cortex A9 Core processors, each processor comprises a NEON media coprocessor and acts as a media processing unit. The ARM processors are coupled to the memory system. The processors receive instructions and data from the memory system by multiple internal inputs and provides processed data to the memory system by multiple internal outputs.

### NDiS B114

Digital Signage Player Powered by ARM® Cortex®-A9 Processor

#### Main Feature

- On board Cortex®-A9 SoC
- · Full HD video support
- Fanless and slim design
- HDMI output

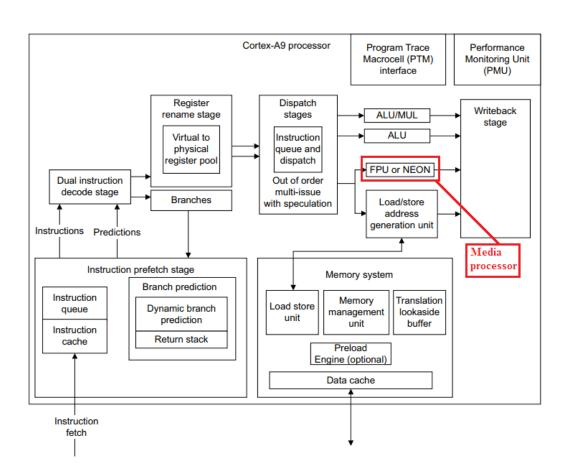
(+) enlarge

(*E.g.*, <a href="http://web.archive.org/web/20141125074652/http://www.nexcom.com/Products/multi-media-solutions/digital-signage-player/cost-effective-player/digital-signage-player-ndis-b114">http://web.archive.org/web/20141125074652/http://www.nexcom.com/Products/multi-media-solutions/digital-signage-player/cost-effective-player/digital-signage-player-ndis-b114</a>).

Product Overview  Powered by ARM® Cortex®-A9 RISC MPUL NDIS B114 can play rich	multi-media contents with low power consumption. NDiS B114 is enclose
compact chassis and can be easily integrated to display devices, so NDIS B114 is suitable as an entry level digital signage player for ac	such as LCD TV or PDP at site installation with HDMI display output, Giga
Specifications	
Processor • Freescale i.MX6Quad, 4 x ARM® Cortex®-A9 core 1.2GHz	<ul><li>Storage</li><li>1 x SD card socket</li><li>1 x SATA connector with power header</li></ul>
Memory     Support DDR3 1GB memory on board, up to 2GB     Multi-Media Processing	<ul> <li>Internal Flash: default 8G Bytes eMMC flash</li> <li>Serial Port</li> </ul>
Integrated Vivante 3D GPU IP Cores. Max 1920 x 1200 on HDMI. Fu encode & decode engine	Network
I/O Interface – Front  1 x SD card slot support up to 32GB flash card  3.5mm stereo headphone with Optical SPDIF combo jack	<ul> <li>1 x half mini-PCIE socket for wireless module</li> <li>1 x RJ45 Gigabit LAN port</li> </ul> <b>Dimension</b>
<ul><li>3.5mm mono microphone jack</li><li>Power switch button</li></ul>	TBD  Environment
LED indicators: Power, HDD, WLAN	
(e.g.,	
http://web.archive.org/web/20150102132348 153f-47ec-941f-657c33276258).	8/http://www.nexcom.com/fildata/getpdf/37159et
	8/http://www.nexcom.com/fildata/getpdf/37159e0
	8/http://www.nexcom.com/fildata/getpdf/37159et
	8/http://www.nexcom.com/fildata/getpdf/37159e6
	8/http://www.nexcom.com/fildata/getpdf/37159et

#### 1 i.MX 6Quad Multimedia Applications Processor Block Diagram 2 Addressable Memory 3 ystem Control Connectivity **CPU Platform** 4 Secure JTAG MMC 4.4/ USB2 HSIC Quad ARM® Cortex™-A9 Core SD 3.0 x3 Host x2 PLL, OSC. 32 KB I-Cache per Core 32 KB D-Cache 5 per Core MMC 4.4/ Clock and Resal MIPI HSI SDXC **NEON per Core** PTM per Core S/PDIF 6 Smart DMA UART x5, Tx/Rx 1 MB L2-Cache + VFPv3 5 Mbps IOMUX 7 PCIe 2.0 Multimedia Timer x3 (1-Lane) IºC x3, Hardware Graphics Accelerators SPI x5 8 PWM x4 **Vector Graphics** FlexCAN x2 2D MLB150 + ESAI, I2S/SSI Watch Dog x2 9 DTCP x3 Video Codecs Audio **Power Management** ASRC 1080p30 Enc/Dec 3.3V GPIO 1 Gb Ethernet 10 Power Supplies Temperature Monitor + IEEE® 1588 Keypad **Imaging Processing Unit** 11 Internal Memory NAND Cntrl. Resizing and Blending Image Enhancement S-ATA and (BCH40) Inversion/Rotation PHY 3 Gbps 12 Security LP-DDR2, Display and Camera Interface RNG **USB2 OTG** DDR3/ 13 HDMI and PHY 24-bit RGB, LVDS (x2) and PHY USB2 Host LV-DDR3 FrustZone Secure RTC x32/64. MIPI DSI 20-bit CSI and PHY 533 MHz 14 Ciphers **eFuses** MIPI CSI2 15 16 (e.g., https://www.nxp.com/products/processors-and-microcontrollers/arm-based-processors-and-17 mcus/i,mx-applications-processors/i,mx-6-processors/i,mx-6quad-processors-high-performance-18 3d-graphics-hd-video-arm-cortex-a9-core:i.MX6O). 19 20 21 22 23 24 25 26 27

- 14 -



http://infocenter.arm.com/help/topic/com.arm.doc.ddi0388f/DDI0388F cortex a9 r2p2 trm.pdf ).

#### **Background**

(E.g.,

The NEON subsystem is an advanced SIMD (Single Instruction, Multiple Data) processing unit. This means that it can apply a single type of instruction to many pieces of data at one time in parallel. This is extremely helpful when it comes to media processing such as audio/video filters and codecs.

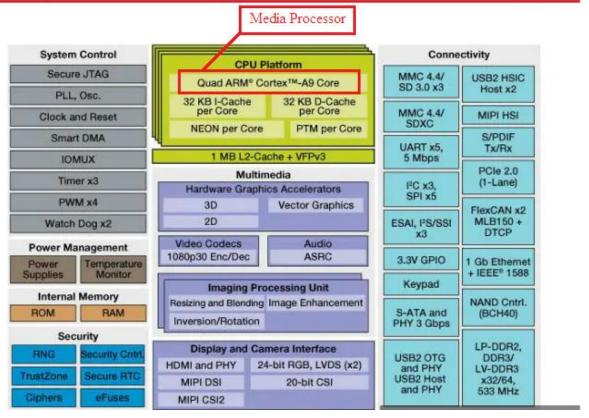
The NEON system is NOT the floating point unit of the ARM processor. There is separate FPU known as the VFP system. They use the same register space but this is taken care of by the compiler/kernel. There are a few differences between the NEON and VFP systems such as: NEON does not support double-precision floating point numbers, NEON only works on vectors and does not support advanced operations such as square root and divide.

(e.g., http://www.add.ece.ufl.edu/4924/docs/arm/ARM%20NEON%20Development.pdf).

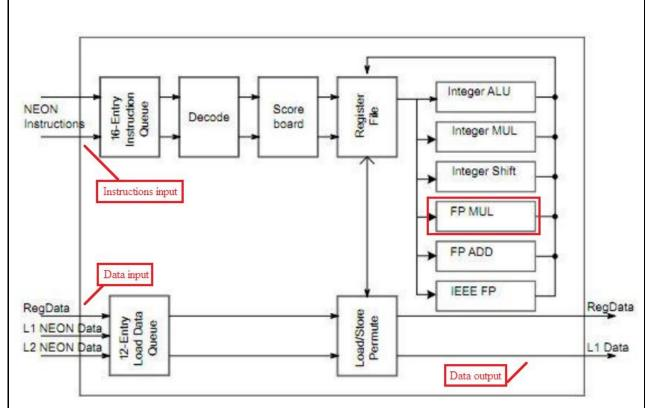
29. The Accused Instrumentality comprises media processors with each processor comprising a multiplier (e.g., an Integer MUL or FP MUL) having a data input coupled to the

media processing unit input/output, an instruction input coupled to the media processing unit input/output. As shown below, the Accused Instrumentality comprises a Quad ARM cortex-A9 core processor, each processor comprises a NEON media coprocessor and acts as a media processing unit. NEON media coprocessor comprises a multiplier which is coupled to the inputs/outputs of the processor. Upon information and belief, the multiplier comprises a data input, an instruction input, and a data output coupled to the input/output of the processor.

# i.MX 6Quad Multimedia Applications Processor Block Diagram

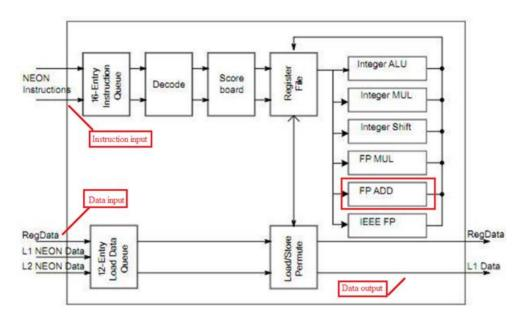


(e.g., <a href="https://www.nxp.com/products/processors-and-microcontrollers/arm-based-processors-and-microcontrol



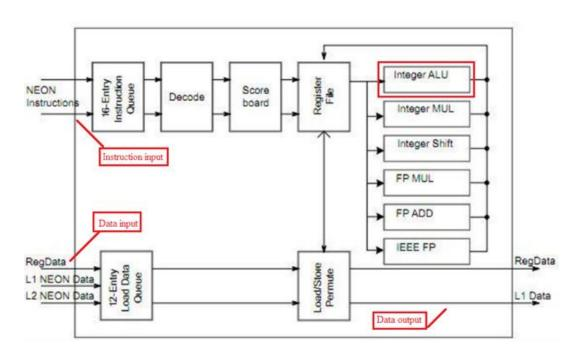
(E.g., http://www.add.ece.ufl.edu/4924/docs/arm/ARM%20NEON%20Development.pdf).

30. The Accused Instrumentality comprises media processors with each processor comprising an arithmetic unit (*e.g.*, an FP ADD) having a data input coupled to the media processing unit input/output, an instruction input coupled to the media processing unit input/output, and a data output coupled to the media processing unit input/output. As shown below, the Accused Instrumentality comprises a Quad ARM cortex-A9 core processor, each processor comprises a NEON media coprocessor and acts as a media processing unit. NEON media coprocessor comprises an arithmetic unit which is coupled to the inputs/outputs of the processor. Upon information and belief, the arithmetic unit comprises a data input, an instruction input, and a data output coupled to the input/output of the processor.



(E.g., http://www.add.ece.ufl.edu/4924/docs/arm/ARM%20NEON%20Development.pdf).

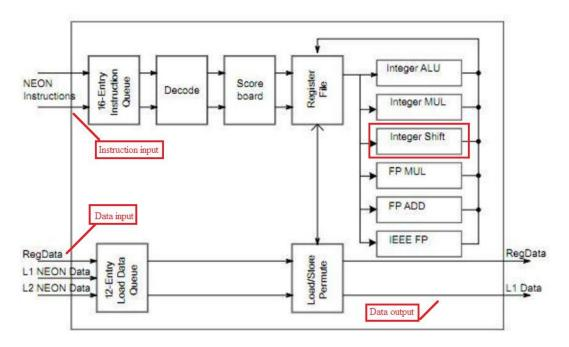
31. The Accused Instrumentality comprises media processors with each processor comprising an arithmetic logic unit (*e.g.*, an ALU) having a data input coupled to the media processing unit input/output, an instruction input coupled to the media processing unit input/output, and a data output coupled to the media processing unit input/output, capable of operating concurrently with at least one selected from the multiplier (*e.g.*, an Integer MUL or FP MUL) and arithmetic unit (*e.g.*, a FP ADD). As shown below, the Accused Instrumentality comprises a Quad ARM cortex-A9 core processor, each processor comprises a NEON media coprocessor and acts as a media processing unit. NEON media coprocessor comprises an arithmetic logical unit which is coupled to the inputs/outputs of the processor. Upon information and belief, the arithmetic logical unit comprises a data input, an instruction input, and a data output coupled to the input/output of the processor. Upon information and belief, the arithmetic logical unit (*e.g.*, the Integer ALU) is capable of operating concurrently with at least one selected from the multiplier (*e.g.*, the Integer MUL or FP MUL) and arithmetic unit (*e.g.*, the FP ADD).



(*E.g.*, <a href="http://www.add.ece.ufl.edu/4924/docs/arm/ARM%20NEON%20Development.pdf">http://www.add.ece.ufl.edu/4924/docs/arm/ARM%20NEON%20Development.pdf</a>).

32. The Accused Instrumentality comprises media processors with each processor comprising a bit manipulation unit (*e.g.*, an Integer Shift unit) having a data input coupled to the media processing unit input/output, an instruction input coupled to the media processing unit input/output, and a data output coupled to the media processing unit input/output, capable of operating concurrently with the arithmetic logic unit (*e.g.*, an Integer ALU) and at least one selected from the multiplier (*e.g.*, an Integer MUL or FP MUL) and arithmetic unit (*e.g.*, a FP ADD). As shown below, the Accused Instrumentality comprises a Quad ARM cortex-A9 core processors, each processor comprising a NEON media coprocessor that acts as a media processing unit. The NEON media coprocessor comprises an integer shift unit (*i.e.*, bit manipulation unit) which is coupled to the inputs/outputs of the processor. Upon information and belief, the integer shift unit (*i.e.*, bit manipulation unit) comprises a data input, an instruction input, and a data output coupled to the input/output of the processor. Upon information and belief, the integer shift unit (*i.e.*, bit manipulation unit) is capable of operating concurrently with

the arithmetic logic unit (*e.g.*, the Integer ALU) and at least one selected from the multiplier (*e.g.*, the Integer MUL or FP MUL) and arithmetic unit (*e.g.*, the FP ADD).



(E.g., http://www.add.ece.ufl.edu/4924/docs/arm/ARM%20NEON%20Development.pdf).

33. The Accused Instrumentality comprises a plurality of media processors (*e.g.*, Quad ARM cortex-A9 core processors) for performing at least one operation, simultaneously with the performance of other operations by other media processing units (*e.g.*, other ARM cortex-A9 core processors on the same chip).



(e.g., http://web.archive.org/web/20141125074652/http://www.nexcom.com/Products/multi-

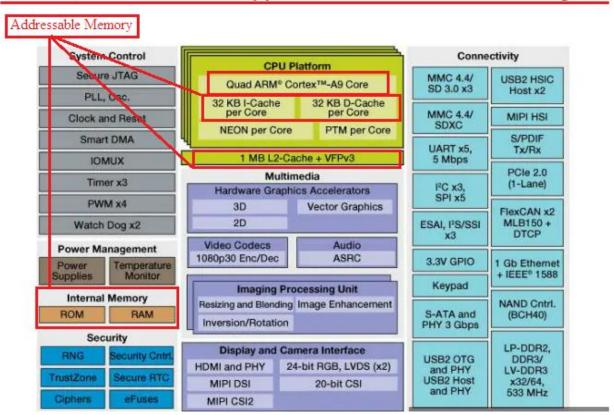
media-solutions/digital-signage-player/cost-effective-player/digital-signage-player-ndis-b114).

(+) enlarge

Quad ARM cortex-A9 core processors), each processor receiving at the media processor - 21 -

input/output an instruction and data from the memory, and processing the data responsive to the instruction received to produce at least one result. As shown below, each ARM cortex-A9 core media processor comprises a NEON media coprocessor which receives instructions and data from memory and processes the data responsive to the instruction received in order to produce a result.

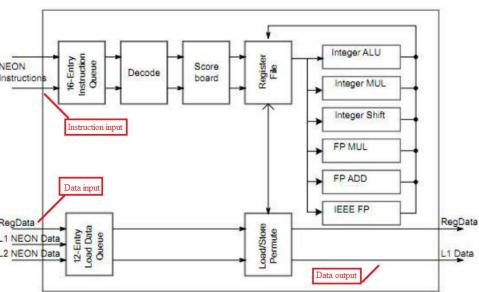
# i.MX 6Quad Multimedia Applications Processor Block Diagram



(E.g., https://www.nxp.com/products/processors-and-microcontrollers/arm-based-processors-

and-mcus/i.mx-applications-processors/i.mx-6-processors/i.mx-6quad-processors-high-

performance-3d-graphics-hd-video-arm-cortex-a9-core:i.MX6Q).



(E.g., http://www.add.ece.ufl.edu/4924/docs/arm/ARM%20NEON%20Development.pdf).

The Accused Instrumentality comprises a plurality of media processors (e.g., Quad ARM cortex-A9 core processors), each processor providing at least one of the at least one



(E.g., http://web.archive.org/web/20141125074652/http://www.nexcom.com/Products/multi-

media-solutions/digital-signage-player/cost-effective-player/digital-signage-player-ndis-b114).

25

19

20

21

22

23

24

26

27

applications by fulfilling MIPS needs of operations systems and games  Multilevel memory system  Smart speed technology that enables the designer to deliver a feature-rich product, requiring levels of power far lower than industry expectations  Dynamic voltage and frequency scaling  Powerful graphics acceleration  and Halti, CL EP  Wivante GC355  300Mpxl/s, OpenVG 1.1  GPU 2D(Composition)  Vivante GC320  600Mpxl/s, BLIT  Video Decode  1080p 60 h.264	Overview	Features
power-efficient processing capabilities particularly suited to multimedia applications. The i.MX6 Quad processor features:  Enhanced capabilities of high-tier portable applications by fulfilling MIPS needs of operations systems and games  Multilevel memory system  Smart speed technology that enables the designer to deliver a feature-rich product, requiring levels of power far lower than industry expectations  Dynamic voltage and frequency scaling  Powerful graphics acceleration  Multimedia  GPU 3D  Operations  Operations  GPU 2D(Vector Graphics)  Vivante GC355  300Mpxl/s, OpenVG 1.1  GPU 2D(Composition)  Vivante GC320  600Mpxl/s, BLIT  Video Decode  1080p 60 h.264		▶ CPU Complex
<ul> <li>Integrated power management throughout the device</li> <li>Advanced hardware-enabled security</li> <li>Today Encode</li> <li>1080p30 H.264 BP/ Dual 720p encode</li> <li>Camera Interface</li> </ul>	power-efficient processing capabilities particularly suited to multimedia applications. The i.MX6 Quad processor features:  Enhanced capabilities of high-tier portable applications by fulfilling MIPS needs of operations systems and games  Multilevel memory system  Smart speed technology that enables the designer to deliver a feature-rich product, requiring levels of power far lower than industry expectations  Dynamic voltage and frequency scaling  Powerful graphics acceleration  Interface flexibility  Integrated power management throughout the device  Advanced hardware-enabled security	<ul> <li>Multimedia</li> <li>GPU 3D</li> <li>Vivante GC2000</li> <li>200Mtri/s 1000Mpxl/s, OpenGL ES 3.0 and Halti, CL EP</li> <li>GPU 2D(Vector Graphics)</li> <li>Vivante GC355</li> <li>300Mpxl/s, OpenVG 1.1</li> <li>GPU 2D(Composition)</li> <li>Vivante GC320</li> <li>600Mpxl/s, BLIT</li> <li>Video Decode</li> <li>1080p 60 h.264</li> <li>Video Encode</li> <li>1080p30 H.264 BP/ Dual 720p encode</li> <li>Camera Interface</li> <li>Types: 1x 20-bit parallel, MIPI-CSI2 (4</li> </ul>
	and-mcus/i.mx-applications-processors/i.mx-6-proce	essors/i.mx-6quad-processors-high-
	performance-3d-graphics-hd-video-arm-cortex-a9-c	ore:i.MX6Q).
36. Plaintiff has been damaged as a result of Defendant's infringing condu	performance-3d-graphics-hd-video-arm-cortex-a9	result of Defendant's infringing conduc
36. Plaintiff has been damaged as a result of Defendant's infringing condu	performance-3d-graphics-hd-video-arm-cortex-a9	ore:i.MX6Q).  result of Defendant's infringing conduction
36. Plaintiff has been damaged as a result of Defendant's infringing conduction Defendant is thus liable to Plaintiff for damages in an amount that adequately compensation.	36. Plaintiff has been damaged as a Defendant is thus liable to Plaintiff for damages	result of Defendant's infringing conduction an amount that adequately compensate
36. Plaintiff has been damaged as a result of Defendant's infringing conduction Defendant is thus liable to Plaintiff for damages in an amount that adequately compensate Plaintiff for such Defendant's infringement of the '434 patent, <i>i.e.</i> , in an amount that by landau the such Defendant's infringement of the '434 patent, <i>i.e.</i> , in an amount that by landau the such Defendant's infringement of the '434 patent, <i>i.e.</i> , in an amount that by landau the such Defendant's infringement of the '434 patent, <i>i.e.</i> , in an amount that by landau the such Defendant's infringement of the '434 patent, <i>i.e.</i> , in an amount that by landau the such Defendant's infringement of the '434 patent, <i>i.e.</i> , in an amount that by landau the such Defendant's infringement of the '434 patent, <i>i.e.</i> , in an amount that by landau the such Defendant's infringement of the '434 patent, <i>i.e.</i> , in an amount that by landau the such Defendant's infringement of the '434 patent, <i>i.e.</i> , in an amount that by landau the such Defendant's infringement of the '434 patent, <i>i.e.</i> , in an amount that by landau the such Defendant's infringement of the '434 patent, <i>i.e.</i> , in an amount that by landau the such Defendant's infringement of the '434 patent, <i>i.e.</i> , in an amount that by landau the such Defendant's infringement of the '434 patent, <i>i.e.</i> , in an amount that by landau the such Defendant's infringement of the '434 patent, <i>i.e.</i> , in an amount that by landau the such Defendant's infringement of the '434 patent, <i>i.e.</i> , in an amount that by landau the such Defendant's infringement of the '434 patent, <i>i.e.</i> , in an amount that by landau the such Defendant's infringement of the '434 patent, <i>i.e.</i> , in an amount that Defendant's infringement of the '434 patent, <i>i.e.</i> , in an amount that Defendant's infringement of the '434 patent, <i>i.e.</i> , in an amount that Defendant's infringement of the '434 patent, <i>i.e.</i> , in an amount that Defendant's infringement of the '434 patent, <i>i.e.</i> , in an amount the bulk in the such Defendant's infringement of the '434 patent, <i></i>	36. Plaintiff has been damaged as a Defendant is thus liable to Plaintiff for damages Plaintiff for such Defendant's infringement of the	result of Defendant's infringing conduction in an amount that adequately compensate '434 patent, <i>i.e.</i> , in an amount that by la
36. Plaintiff has been damaged as a result of Defendant's infringing conduction Defendant is thus liable to Plaintiff for damages in an amount that adequately compensate Plaintiff for such Defendant's infringement of the '434 patent, <i>i.e.</i> , in an amount that by lacannot be less than would constitute a reasonable royalty for the use of the patented technology.	36. Plaintiff has been damaged as a Defendant is thus liable to Plaintiff for damages Plaintiff for such Defendant's infringement of the cannot be less than would constitute a reasonable responsible.	result of Defendant's infringing conduction in an amount that adequately compensate '434 patent, <i>i.e.</i> , in an amount that by latest patents of the patented technolog
36. Plaintiff has been damaged as a result of Defendant's infringing conduction Defendant is thus liable to Plaintiff for damages in an amount that adequately compensate Plaintiff for such Defendant's infringement of the '434 patent, <i>i.e.</i> , in an amount that by lacennot be less than would constitute a reasonable royalty for the use of the patented technology.	36. Plaintiff has been damaged as a Defendant is thus liable to Plaintiff for damages Plaintiff for such Defendant's infringement of the cannot be less than would constitute a reasonable recogether with interest and costs as fixed by this Courter and costs as fixed by the cost and costs as fix	result of Defendant's infringing conduction an amount that adequately compensate '434 patent, <i>i.e.</i> , in an amount that by lately the use of the patented technologert under 35 U.S.C. § 284.
36. Plaintiff has been damaged as a result of Defendant's infringing conducted defendant is thus liable to Plaintiff for damages in an amount that adequately compensate Plaintiff for such Defendant's infringement of the '434 patent, <i>i.e.</i> , in an amount that by lacennot be less than would constitute a reasonable royalty for the use of the patented technolog ogether with interest and costs as fixed by this Court under 35 U.S.C. § 284.  37. On information and belief, Defendant has had at least constructive notice of the patents	36. Plaintiff has been damaged as a Defendant is thus liable to Plaintiff for damages Plaintiff for such Defendant's infringement of the cannot be less than would constitute a reasonable recogether with interest and costs as fixed by this Cour.  37. On information and belief, Defendant	result of Defendant's infringing conduction in an amount that adequately compensate '434 patent, <i>i.e.</i> , in an amount that by lateral type of the use of the patented technologer tunder 35 U.S.C. § 284.
36. Plaintiff has been damaged as a result of Defendant's infringing conducted Defendant is thus liable to Plaintiff for damages in an amount that adequately compensate Plaintiff for such Defendant's infringement of the '434 patent, <i>i.e.</i> , in an amount that by lacannot be less than would constitute a reasonable royalty for the use of the patented technology cogether with interest and costs as fixed by this Court under 35 U.S.C. § 284.  37. On information and belief, Defendant has had at least constructive notice of the 434 patent by operation of law, and there are no marking requirements that have not be	36. Plaintiff has been damaged as a Defendant is thus liable to Plaintiff for damages Plaintiff for such Defendant's infringement of the cannot be less than would constitute a reasonable recogether with interest and costs as fixed by this Court 37. On information and belief, Defendant 434 patent by operation of law, and there are not seen to be such as the content of the cannot be less than would constitute a reasonable recogether with interest and costs as fixed by this Court 37.	result of Defendant's infringing conduction in an amount that adequately compensate '434 patent, <i>i.e.</i> , in an amount that by lateral type of the use of the patented technologer tunder 35 U.S.C. § 284.
Defendant is thus liable to Plaintiff for damages in an amount that adequately compensate Plaintiff for such Defendant's infringement of the '434 patent, <i>i.e.</i> , in an amount that by lacannot be less than would constitute a reasonable royalty for the use of the patented technology together with interest and costs as fixed by this Court under 35 U.S.C. § 284.	36. Plaintiff has been damaged as a Defendant is thus liable to Plaintiff for damages Plaintiff for such Defendant's infringement of the cannot be less than would constitute a reasonable respectively. On information and belief, Defendant and patent by operation of law, and there are not seen to be such as the cannot be less than would constitute a reasonable respectively.	result of Defendant's infringing conduction in an amount that adequately compensate '434 patent, <i>i.e.</i> , in an amount that by lateral type of the use of the patented technologer tunder 35 U.S.C. § 284.
36. Plaintiff has been damaged as a result of Defendant's infringing conductor Defendant is thus liable to Plaintiff for damages in an amount that adequately compensate Plaintiff for such Defendant's infringement of the '434 patent, <i>i.e.</i> , in an amount that by lacannot be less than would constitute a reasonable royalty for the use of the patented technology cogether with interest and costs as fixed by this Court under 35 U.S.C. § 284.  37. On information and belief, Defendant has had at least constructive notice of the standard patent by operation of law, and there are no marking requirements that have not be	36. Plaintiff has been damaged as a Defendant is thus liable to Plaintiff for damages Plaintiff for such Defendant's infringement of the cannot be less than would constitute a reasonable recogether with interest and costs as fixed by this Court 37. On information and belief, Defendant 434 patent by operation of law, and there are not seen to be such as the control of law, and	result of Defendant's infringing conduin an amount that adequately compensate '434 patent, <i>i.e.</i> , in an amount that by latest for the use of the patented technologert under 35 U.S.C. § 284.  In this had at least constructive notice of the patents of the patents of the patents.

1		IV. PRAYE	R FO	R RELIEF
2	WHER	EFORE, Plaintiff respectfully re	quest	s that the Court find in its favor and against
3	Defendant, and	d that the Court grant Plaintiff the	follo	wing relief:
4	a.	Judgment that one or more cla	ims o	f United States Patent No. 6,289,434 have
5		C		or under the doctrine of equivalents, by
6		Defendant;	una	or under the doctrine or equivalents, by
7				DI 1 100 11 1
8	b.	_		and pay to Plaintiff all damages to and costs
9		incurred by Plaintiff because	of D	refendant's infringing activities and other
10		conduct complained of herein	, and	an accounting of all infringements and
11		damages not presented at trial;		
12 13	c.	That Plaintiff be granted pre-jud	gmen	t and post-judgment interest on the damages
13		caused by Defendant's infring	ing a	ctivities and other conduct complained of
15		herein;		
16	d.	That Plaintiff be granted such or	ther a	nd further relief as the Court may deem just
17		and proper under the circumstan	ces.	
18		p p		
19	November 21,	2019	Ву	/s/Steven A. Nielsen
20				Steven A. Nielsen Nielsen Patents
21	David R. Bennett (Application for Admission <i>Pro Hac Vice</i> to			100 Larkspur Landing Circle, Suite 216 Larkspur, CA 94939
22	be filed) Direction IP L			PHONE 415 272 8210 E-MAIL: Steve@NielsenPatents.com
23	P.O. Box 1418	4		Attorneys for Plaintiff Altair Logix LLC
24	Chicago, IL 60 (312) 291-166	7		Theories for Flament Than Bogin BBC
25	dbennett@dire	ctionip.com		
26				
27				
28			25 -	

1	JURY DEMAND					
2	Plaintiff, under Rule 38 of the Federal Rules of Civil Procedure, requests a trial by jury of					
3	any issues so triable by right.					
4						
5	November 21, 2019	By	/s/Steven A. Nielsen			
6	1100001121, 2019	Бу	Steven A. Nielsen Nielsen Patents			
7	David R. Bennett		100 Larkspur Landing Circle, Suite 216			
8	(Application for Admission <i>Pro Hac Vice</i> to be filed)		Larkspur, CA 94939 PHONE 415 272 8210			
9	Direction IP Law P.O. Box 14184		E-MAIL: Steve@NielsenPatents.com			
10	Chicago, IL 60614-0184		Attorneys for Plaintiff Altair Logix LLC			
11 12	(312) 291-1667 dbennett@directionip.com					
13						
14						
15						
16						
17						
18						
19						
20						
21						
22						
23						
24						
25						
26						
27						
28		- 26 -				
	ORIGINAL COMPLAINT FOR PATENT INFRINGE	MENT				